We are United For ALICE

United Way of York County



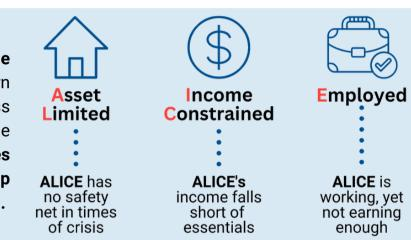
We have embarked on an ambitious new plan that focuses our people, partners, donors, and volunteers on assisting working households struggling to cover basic living expenses.

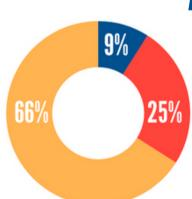
1 in 4 households in York County are **ALICE**



Who is ALICE?

ALICE is an acronym for **Asset Limited**, **Income Constrained**, **Employed** —households that earn more than the Federal Poverty Level, but less than the basic cost of living for the county (the ALICE Threshold). **They are working, sometimes two or three jobs but still struggling to keep up with the rising cost of inflation**.





ALICE in York County

2022 Point-in-Time Data

Population: 461,058 Total Households: 184,019 ALICE Households: 46,005 (25%) (state average: 28%) Median Household Income: \$80,130 (state average: \$71,798) Poverty: 16,562 (9%) (state average: 12%)

🗖 Poverty 📕 ALICE 📁 Above ALICE

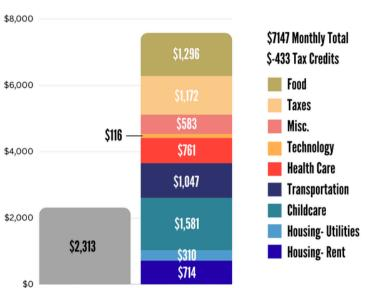


99,371 people served in York County. United Way of York County is committed to assisting working households on their journey toward financial stability. Working collaboratively as a community, we can create transformative change across York County.

ALICE in York County

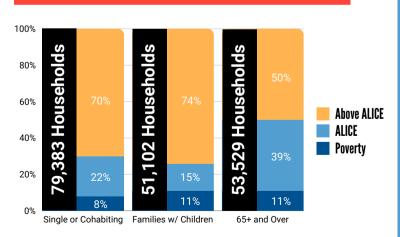
The ALICE survival budget is the measure United Way of York County uses to determine the bare minimum cost of living in our community. Those living on this budget are one emergency away from slipping into poverty.

Household Survival Budget, 2022



Federal Poverty Line Household Survival Budget

Households by Type, 2022



As circumstances change, households may find themselves below or above the ALICE Threshold at different times. Your gift will go towards removing the barriers that ALICE households face daily.

Tonn	Total	% ALICE &
	Housoholds	Powrty
Carroll township	2,531	26%
Chanceford township	2,353	23%
Codorus township	1,440	31%
Conewago township	3,462	31%
Cross Roads borough	199	32%
Dallastown borough	1.748	53%
Delta borough	264	45%
Dillsburg borough	1.023	35%
Dover borough	824	31%
Dover township	9,362	37%
East Hopewell township	828	20%
East Manchester township	3,274	25%
East Prospect borough	280	21%
Fairview township	6,969	27%
Fawn Grove borough	187	45%
Fawn township	1,125	20%
Felton borough	196	31%
Franklin township	2,119	40%
Franklintown borough	201	34%
Glen Rock borough	867	47%
Goldsboro borough	302	28%
Hallam borough	1,170	35%
Hanover borough	7,169	48%
Heidelberg township	1,135	21%
Hellam township	2,335	28%
Hopewell township	1.998	20%
Jackson township	3,506	30%
Jacobus borough	699	18%
Jefferson borough	241	29%
Lewisberry borough	191	25%
Loganville borough	545	17%
Lower Chanceford township	1,193	36%
Lower Windsor township	2,774	36%
Manchester borough	1,287	40%
Manchester township	7,254	26%
Manheim township	1,195	20%
Monaghan township	1,023	19%
Mount Wolf borough	495	34%
New Freedom borough	1,768	17%
New Salem borough	375	15%

York County, 2022

Town	Total HH	% ALICE & Powrty
Newberry township	6,069	32%
North Codorus township	3,767	28%
North Hopewell township	1.006	19%
North York borough	946	48%
Paradise township	1,477	29%
Peach Bottom township	1,744	32%
Penn township	6,761	35%
Railroad borough	144	58%
Red Lion borough	2,745	49%
Seven Valleys borough	255	46%
Shrewsbury borough	1,583	35%
Shrewsbury township	2,643	24%
Spring Garden township	4,349	28%
Spring Grove borough	817	36%
Springettsbury township	9,814	33%
Springfield township	2,195	22%
Stewartstown borough	880	43%
Warrington township	1,927	32%
Washington township	1,075	32%
West Manchester township	7,776	36%
West Manheim township	3,405	27%
West York borough	1,820	50%
Windsor borough	460	52%
Windsor township	6,827	24%
Winterstown borough	214	46%
Wrightsville borough	855	40%
Yoe borough	449	47%
York city	17,751	63%
York Haven borough	282	44%
York township	12,427	36%

ALICE can be found in every part of York County UNITED FOR ALICE Pennsylvania Partner

